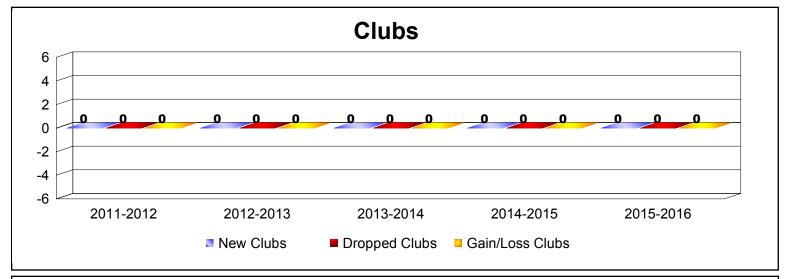
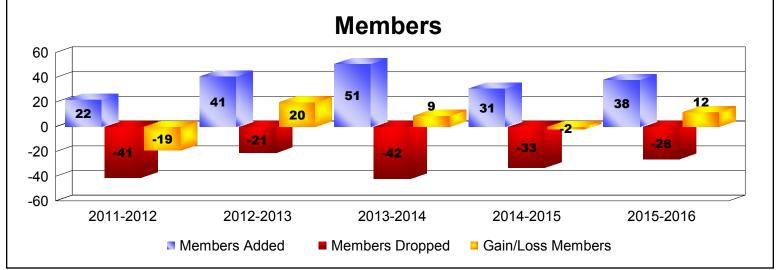
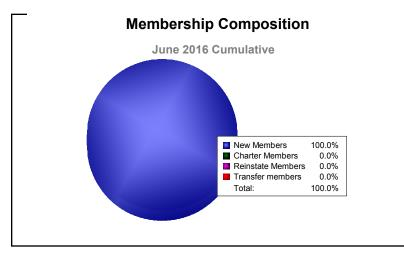
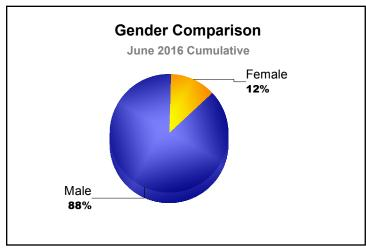
Year	New Clubs	Dropped Clubs	Gain/ Loss Clubs	New Members	Charter Members	Reinstate Members	Transfer Members	Total Member Added	Total Members Dropped	Gain/ Loss Members
2011-2012	0	0	0	20	0	2	0	22	-41	-19
2012-2013	0	0	0	40	0	1	0	41	-21	20
2013-2014	0	0	0	40	0	10	1	51	-42	9
2014-2015	0	0	0	26	0	1	4	31	-33	-2
2015-2016	0	0	0	38	0	0	0	38	-26	12
Average	0	0	0	33	0	3	1	37	-33	4







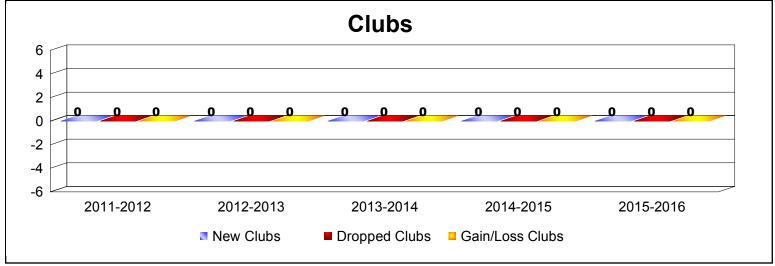


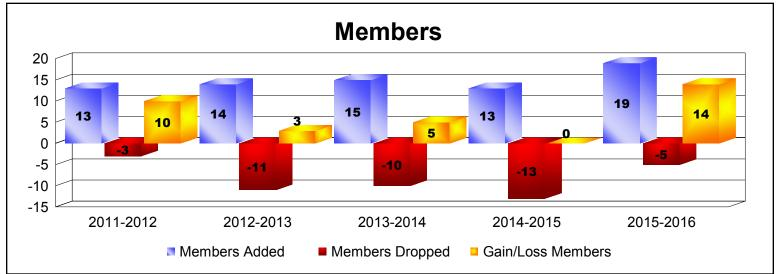
MBR0065 Page 1 of 3 9/15/2016 10:44:23AM

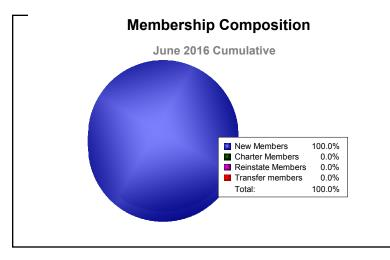
District N 1 MAINE

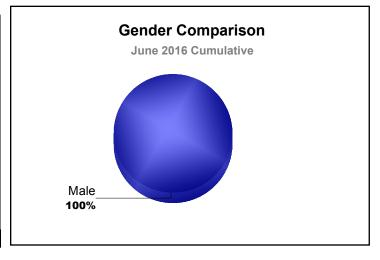
As of June 2016 Cumulative

Year	New Clubs	Dropped Clubs	Gain/ Loss Clubs	New Members	Charter Members	Reinstate Members	Transfer Members	Total Member Added	Total Members Dropped	Gain/ Loss Members
2011-2012	0	0	0	13	0	0	0	13	-3	10
2012-2013	0	0	0	13	0	1	0	14	-11	3
2013-2014	0	0	0	13	0	1	1	15	-10	5
2014-2015	0	0	0	12	0	1	0	13	-13	0
2015-2016	0	0	0	19	0	0	0	19	-5	14
Average	0	0	0	14	0	1	0	15	-8	6

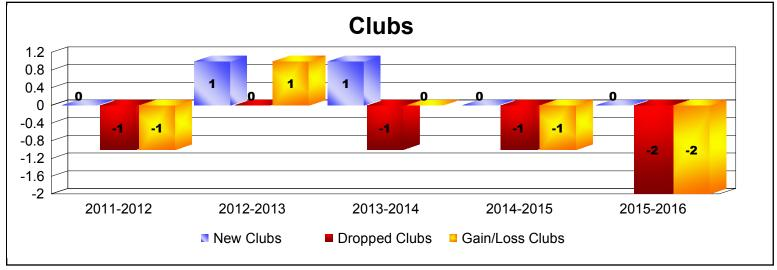


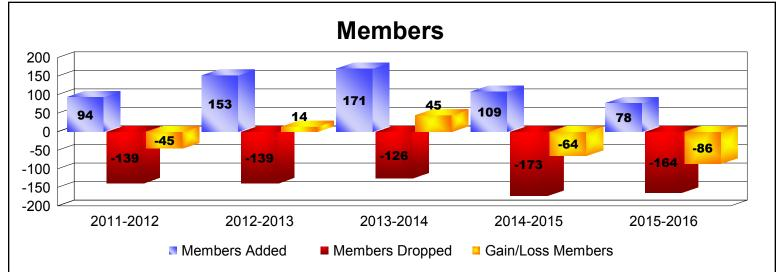


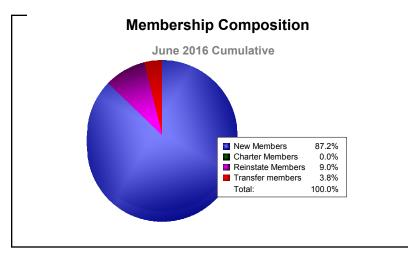


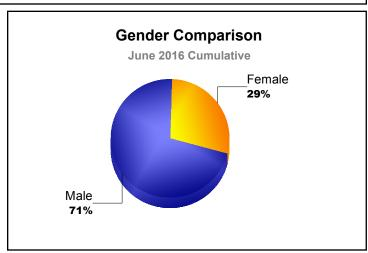


Year	New Clubs	Dropped Clubs	Gain/ Loss Clubs	New Members	Charter Members	Reinstate Members	Transfer Members	Total Member Added	Total Members Dropped	Gain/ Loss Members
2011-2012	0	-1	-1	83	0	3	8	94	-139	-45
2012-2013	1	0	1	113	23	11	6	153	-139	14
2013-2014	1	-1	0	129	33	1	8	171	-126	45
2014-2015	0	-1	-1	103	0	4	2	109	-173	-64
2015-2016	0	-2	-2	68	0	7	3	78	-164	-86
Average	0	-1	-1	99	11	5	5	121	-148	-27









MBR0065 Page 3 of 3 9/15/2016 10:44:23AM